

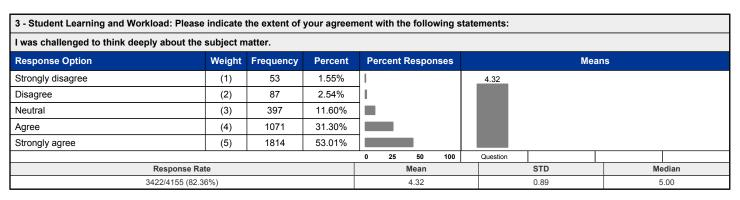
Level: School of Science Mathematics and Education

Response Rate: 3484/4155 (83.85 %)

1 - Academic Level/Standing: What is yo	ur classifica	ation at Maryr	mount?		
Response Option	Weight	Frequency	Percent	Percent Responses	Means Means
Freshman	(1)	687	19.76%		
Sophomore	(2)	582	16.74%		
Junior	(3)	711	20.45%		
Senior	(4)	528	15.19%		
Masters (MA, MBA, MEd,, MS, MSN)	(5)	952	27.38%		
Doctoral (DNP, DPT, EdD)	(6)	0	0.00%]	
Other	(7)	17	0.49%]	
	•			0 25 50 100	0
			Res	ponse Rate	
			3477/4	1155 (83.68%)	

2 - Overall Learning Experience: How would	d you rate	this course	as a learnin	g expe	erienc	e?					
Response Option	Weight	Frequency	Percent	Per	rcent l	Respo	nses		Mea	ans	
Very poor	(1)	52	1.52%	1				4.20			
Poor	(2)	127	3.71%	ı							
Fair	(3)	487	14.23%								
Good	(4)	1188	34.72%								
Excellent	(5)	1568	45.82%			l					
				0	25	50	100	Question			
Response Ra	te					Mean			STD	Me	edian
3422/4155 (82.3	6%)					4.20			0.92	4	1.00

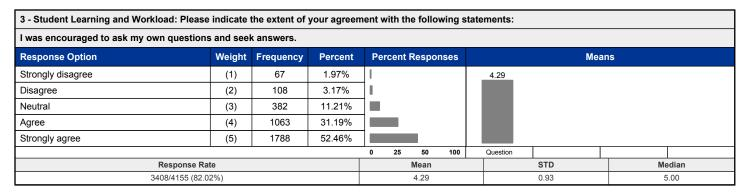
3 - Student Learning and Workload: P	lease indicate	the extent of	your agreen	nent with the following s	tatements:			
I was motivated to take responsibility	for my own lea	arning in this	course.					
Response Option	Weight	Frequency	Percent	Percent Responses		Mea	ans	
Strongly disagree	(1)	46	1.34%	1	4.33			
Disagree	(2)	81	2.36%	1				
Neutral	(3)	360	10.48%					
Agree	(4)	1165	33.92%					
Strongly agree	(5)	1783	51.91%					
	•			0 25 50 100	Question			
Respon	nse Rate			Mean		STD	Med	lian
3435/415	5 (82.67%)			4.33		0.86	5.0	00





Level: School of Science Mathematics and Education

Response Rate: 3484/4155 (83.85 %)



4 - Instructor Responsiveness a	and Method: Please in	ndicate the ex	ctent of your	agreem	ent with	the follo	owing stateme	ents regarding Ins	structor(s).	
The instructor was responsive	when students had q	uestions or n	eeded assis	tance.						
Response Option	Weight	Frequency	Percent	Perce	nt Respo	nses		Mea	ns	
Strongly disagree	(1)	61	1.74%	1			4.41			
Disagree	(2)	90	2.57%	ı						
Neutral	(3)	293	8.36%							
Agree	(4)	956	27.28%							
Strongly agree	(5)	2104	60.05%							
	•			0 2	5 50	100	Question			
	Response Rate				Mean			STD	Me	dian
34	31/4155 (82.58%)				4.41			0.88	5	.00

4 - Instructor Responsiveness ar	nd Method: Please in	ndicate the ex	ctent of you	agreeme	nt with t	he follo	owing stateme	ents regarding In	structor(s).	
The instructor explained course	content in a way I c	ould understa	and.							
Response Option	Weight	Frequency	Percent	Percent	Respo	nses		Меа	ins	
Strongly disagree	(1)	97	2.77%	I			4.21			
Disagree	(2)	177	5.06%							
Neutral	(3)	434	12.40%							
Agree	(4)	966	27.61%							
Strongly agree	(5)	1825	52.16%							
	•			0 25	50	100	Question			
R	esponse Rate				Mean			STD	Me	edian
342	7/4155 (82.48%)				4.21			1.03	5	5.00

4 - Instructor Responsiveness	and Method: Please in	ndicate the ex	ctent of your	agree	ement	with t	he foll	owing staten	nents regarding Ins	structor(s).	
The instructor used teaching m	ethods that helped m	e learn.									
Response Option	Weight	Frequency	Percent	Per	cent F	Respor	nses		Mea	ns	
Strongly disagree	(1)	112	3.22%	ı				4.16			
Disagree	(2)	198	5.70%								
Neutral	(3)	463	13.33%								
Agree	(4)	955	27.49%								
Strongly agree	(5)	1746	50.26%								
	•			0	25	50	100	Question			
	Response Rate					Mean			STD	Me	edian
34	102/4155 (81.88%)					4.16			1.06	į	5.00

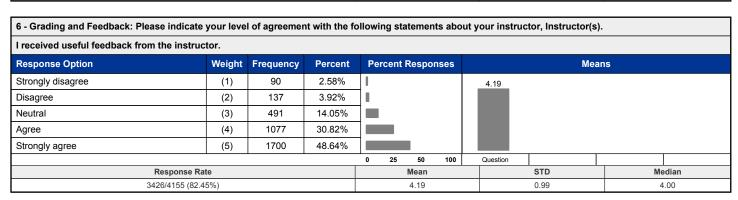


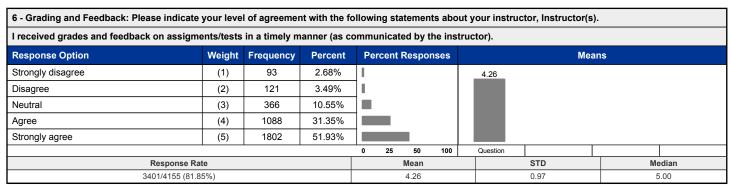
Level: School of Science Mathematics and Education

Response Rate: 3484/4155 (83.85 %)

5 - Student Engagement: During class, how often did you engage in learning activities such as:For in-person courses: case studies, discussion groups, projects, problem solving, group work, etc.?For online courses: discussion boards, wikis, chat, blogs, projects, group work, etc.?

Response Option	Weight	Frequency	Percent	Per	cent l	Respoi	nses			Mea	ins	
Never	(1)	57	1.67%	1				4.15				
Almost never	(2)	145	4.24%									
Sometimes	(3)	640	18.72%									
Fairly often	(4)	975	28.52%									
Very often	(5)	1602	46.86%			l			l			
				0	25	50	100	Questio	1			
Response R	ate					Mean			STD		Me	edian
3419/4155 (82.	29%)					4.15			0.98		4	4.00





7 - Grading Policies: Please indica	te your level of ag	reement with	the followin	g sta	temen	ts:					
The grading policies in this course	e were clear.										
Response Option	Weight	Frequency	Percent	Pei	rcent I	Respor	nses		Mea	ans	
Strongly disagree	(1)	70	2.04%	ı				4.33			
Disagree	(2)	108	3.15%	1							
Neutral	(3)	289	8.43%								
Agree	(4)	1109	32.36%								
Strongly agree	(5)	1851	54.01%								
				0	25	50	100	Question			
Res	sponse Rate					Mean			STD	Me	edian
3427/	4155 (82.48%)					4.33			0.91	į	5.00



Level: School of Science Mathematics and Education

Response Rate: 3484/4155 (83.85 %)

The grading policies in this co	ırse were consistently	following.					
Response Option	Weight	Percent Responses	Means				
Strongly disagree	(1)	61	1.80%	I	4.36		
Disagree	(2)	82	2.41%	1			
Neutral	(3)	301	8.86%				
Agree	(4)	1091	32.13%				
Strongly agree	(5)	1861	54.80%				
	•			0 25 50 100	Question		