

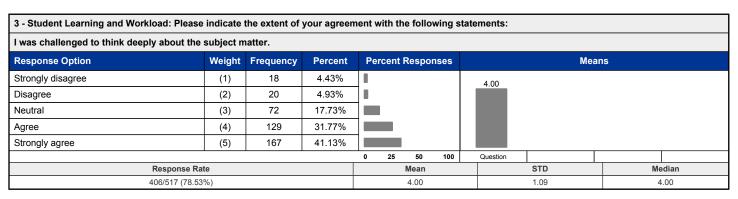
**Level:** First Year Experience

**Response Rate:** 413/517 (79.88 %)

1 - Academic Level/Standing: What is yo	ur classifica	ation at Maryr	mount?						
Response Option	Weight	Frequency	Percent	Percen	t Respons	es	Me	ans	
Freshman	(1)	336	81.55%						
Sophomore	(2)	37	8.98%						
Junior	(3)	28	6.80%						
Senior	(4)	8	1.94%	1					
Masters (MA, MBA, MEd,, MS, MSN)	(5)	0	0.00%	1					
Doctoral (DNP, DPT, EdD)	(6)	0	0.00%	]					
Other	(7)	3	0.73%	1					
				0 25	50	100			
			Res	ponse Rate	9				
			412/5	517 (79.69%	(a)				

2 - Overall Learning Experience: How woul	d you rate	this course	as a learnin	g experienc	:e?				
Response Option	Weight	Frequency	Percent	Percent	Respon	ises		Mea	ns
Very poor	(1)	13	3.23%	I			4.08		
Poor	(2)	19	4.71%						
Fair	(3)	65	16.13%						
Good	(4)	133	33.00%						
Excellent	(5)	173	42.93%						
				0 25	50	100	Question		
Response Ra	te			Mean STD Media					
403/517 (77.95	%)				4.08			1.03	4.00

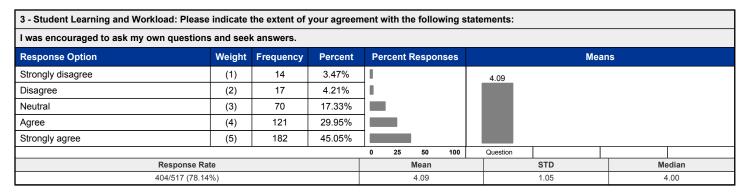
3 - Student Learning and Workload: P	ease indicate	the extent of	your agreen	nent with the following st	atements:								
I was motivated to take responsibility for my own learning in this course.													
Response Option Weight Frequency Percent Percent Responses Means													
Strongly disagree	(1)	16	3.93%	I	4.03								
Disagree	(2)	18	4.42%	I									
Neutral	(3)	70	17.20%		_								
Agree	(4)	135	33.17%		_								
Strongly agree	(5)	168	41.28%										
	•			0 25 50 100	Question								
Respon	se Rate			Mean	STD	Median							
407/517	78.72%)			4.03	1.06	4.00							





**Level:** First Year Experience

**Response Rate:** 413/517 (79.88 %)



4 - Instructor Responsiveness a	nd Method: Please in	ndicate the ex	ctent of your	agreement	with th	e follow	ving stateme	ents regarding Ins	structor(s).			
The instructor was responsive when students had questions or needed assistance.												
Response Option Weight Frequency Percent Percent Responses Means												
Strongly disagree	(1)	7	1.69%	1			4.43					
Disagree	(2)	7	1.69%	1								
Neutral	(3)	36	8.67%									
Agree	(4)	115	27.71%									
Strongly agree	(5)	250	60.24%									
				0 25	50	100	Question					
	Response Rate			1	/lean			STD	Me	dian		
4	06/517 (78.53%)				4.43			0.85	5.00			

4 - Instructor Responsiveness and N	- Instructor Responsiveness and Method: Please indicate the extent of your agreement with the following statements regarding Instructor(s).												
The instructor explained course content in a way I could understand.													
Response Option Weight Frequency Percent Percent Responses Means													
Strongly disagree	(1)	12	2.91%	I			4.28						
Disagree	(2)	16	3.87%	ı									
Neutral	(3)	45	10.90%										
Agree	(4)	113	27.36%										
Strongly agree	(5)	227	54.96%										
	•			0 25	50	100	Question						
Respo	onse Rate				Mean			STD	Me	edian			
404/51	7 (78.14%)				4.28			1.00	Ę	5.00			

4 - Instructor Responsiveness	and Method: Please in	ndicate the ex	ctent of your	r agreement with the foll	owing stateme	nts regarding Ins	tructor(s).					
The instructor used teaching methods that helped me learn.												
Response Option Weight Frequency Percent Percent Responses Means												
Strongly disagree	(1)	17	4.16%		4.17							
Disagree	(2)	14	3.42%	ı								
Neutral	(3)	62	15.16%									
Agree	(4)	105	25.67%									
Strongly agree	(5)	211	51.59%									
	<u> </u>			0 25 50 100	Question							
	Response Rate			Mean		STD	Median					
	400/517 (77.37%)			4.17		1.07	5.00					

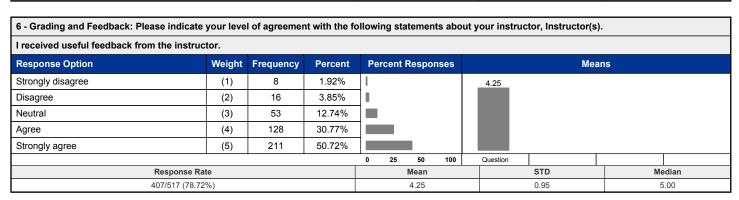


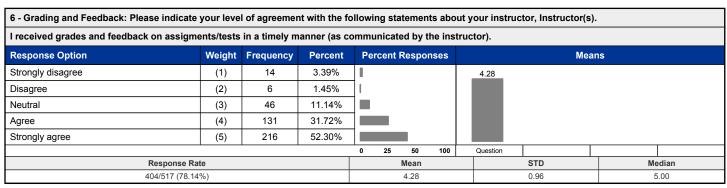
**Level:** First Year Experience

**Response Rate:** 413/517 (79.88 %)

5 - Student Engagement: During class, how often did you engage in learning activities such as:For in-person courses: case studies, discussion groups, projects, problem solving, group work, etc.?For online courses: discussion boards, wikis, chat, blogs, projects, group work, etc.?

Response Option	Weight	Frequency	Percent	Per	cent F	Respo	nses			Mea	ans	
Never	(1)	4	0.99%	1				4.23	_			
Almost never	(2)	9	2.23%	I								
Sometimes	(3)	72	17.82%									
Fairly often	(4)	126	31.19%									
Very often	(5)	193	47.77%			l						
				0	25	50	100	Questio	n			
Response R	ate					Mean				STD	Me	edian
404/517 (78.1	4%)					4.23				0.89	4	4.00





7 - Grading Policies: Please indi	cate your level of ag	reement with	the following	ng state	ement	ts:						
The grading policies in this course were clear.												
Response Option Weight Frequency Percent Percent Responses Means												
Strongly disagree	(1)	12	2.97%	1				4.24				
Disagree	(2)	16	3.96%									
Neutral	(3)	49	12.13%									
Agree	(4)	113	27.97%									
Strongly agree	(5)	214	52.97%									
	•			0	25	50	100	Question				
R	Response Rate	•		Mean				STD		Median		
40	04/517 (78.14%)					4.24			1.01	5.	.00	



**Level:** First Year Experience

**Response Rate:** 413/517 (79.88 %)

7 - Grading Policies: Please indicate	- Grading Policies: Please indicate your level of agreement with the following statements:												
The grading policies in this course were consistently following.													
Response Option Weight Frequency Percent Percent Responses Means													
Strongly disagree	(1)	11	2.76%	ı				4.29					
Disagree	(2)	8	2.01%	ı									
Neutral	(3)	49	12.28%										
Agree	(4)	119	29.82%										
Strongly agree	(5)	212	53.13%										
	•			0	25	50	100	Question					
Resp	onse Rate					Mean			STD	Me	edian		
399/51	7 (77.18%)					4.29			0.95	į	5.00		