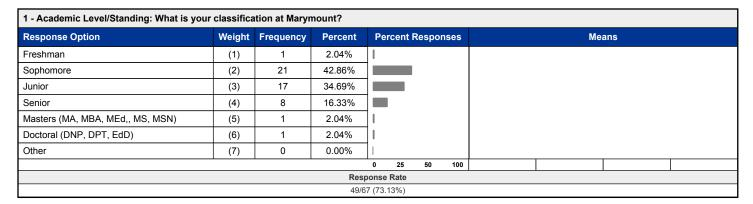
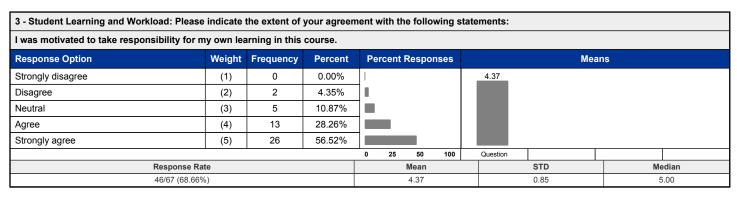


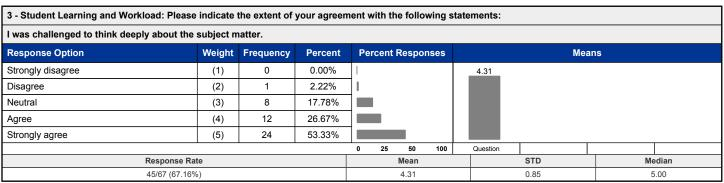
Level: Center for Teaching and Learning

Response Rate: 49/67 (73.13 %)



2 - Overall Learning Experience: How would you rate this course as a learning experience?											
Response Option	Weight	Frequency	Percent	Pe	rcent	Respoi	nses	Means			
Very poor	(1)	0	0.00%	1				4.38			
Poor	(2)	2	4.17%								
Fair	(3)	7	14.58%								
Good	(4)	10	20.83%								
Excellent	(5)	29	60.42%								
	•			0	25	50	100	Question			
Response Rate			Mean					STD	Me	edian	
48	3/67 (71.64%)					4.38			0.89	į	5.00

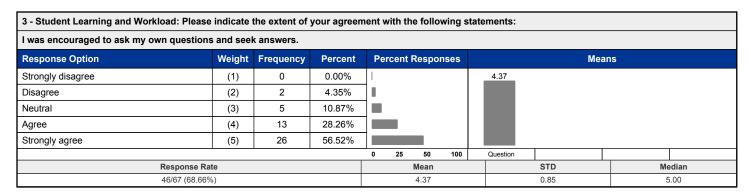






Level: Center for Teaching and Learning

Response Rate: 49/67 (73.13 %)



4 - Instructor Responsiveness and Method: Please indicate the extent of your agreement with the following statements regarding Instructor(s).												
The instructor was responsive when students had questions or needed assistance.												
Response Option Weight Frequency Percent Percent							Percent Responses Means					
Strongly disagree	(1)	0	0.00%	1				4.55				
Disagree	(2)	1	2.13%	ı								
Neutral	(3)	4	8.51%									
Agree	(4)	10	21.28%									
Strongly agree	(5)	32	68.09%									
				0	25	50	100	Question				
Response Rate				Mean				STD		Median		
	47/67 (70.15%)			4.55					0.75	5.00		

4 - Instructor Responsiveness and Method: Please indicate the extent of your agreement with the following statements regarding Instructor(s).										
The instructor explained course content in a way I could understand.										
Response Option Weight Frequency Percent Percent Responses Means										
Strongly disagree	(1)	0	0.00%	1			4.47			
Disagree	(2)	1	2.13%	ı						
Neutral	(3)	3	6.38%							
Agree	(4)	16	34.04%							
Strongly agree	(5)	27	57.45%							
	•			0 25	50	100	Question			
Response Rate					Mean			STD		dian
47/67 (70.15 ⁶	%)			4.47				0.72	5.00	

4 - Instructor Responsiveness and Method: Please indicate the extent of your agreement with the following statements regarding Instructor(s).										
The instructor used teaching methods that helped me learn.										
esponse Option Weight Frequency Percent Percent Responses Means										
Strongly disagree	(1)	0	0.00%		4.33					
Disagree	(2)	2	4.35%	ı						
Neutral	(3)	6	13.04%							
Agree	(4)	13	28.26%							
Strongly agree	(5)	25	54.35%							
	•			0 25 50 100	Question					
	Response Rate			Mean	STD	Median				
	46/67 (68.66%)			4.33	0.87	5.00				

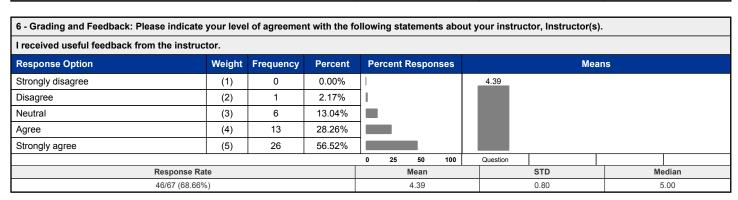


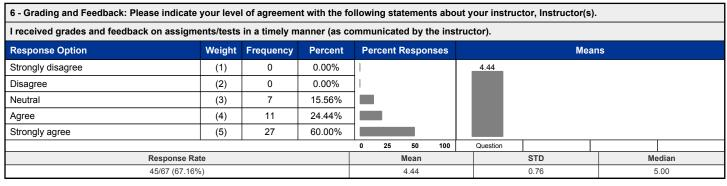
Level: Center for Teaching and Learning

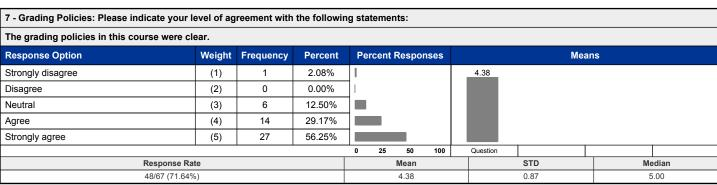
Response Rate: 49/67 (73.13 %)

5 - Student Engagement: During class, how often did you engage in learning activities such as:For in-person courses: case studies, discussion groups, projects, problem solving, group work, etc.?For online courses: discussion boards, wikis, chat, blogs, projects, group work, etc.?

Response Option	Weight	Frequency	Percent	Per	cent l	Respor	ises	Means			
Never	(1)	0	0.00%	1				4.33			
Almost never	(2)	0	0.00%								
Sometimes	(3)	8	17.39%								
Fairly often	(4)	15	32.61%								
Very often	(5)	23	50.00%								
				0	25	50	100	Question			
Response Rate			Mean				STD		Me	edian	
46/67 (68.66%	6)			4.33			0.76	4	1.50		









Level: Center for Teaching and Learning

Response Rate: 49/67 (73.13 %)

7 - Grading Policies: Please indicate your level of agreement with the following statements:										
The grading policies in this course were consistently following.										
Response Option Weight Frequency Percent Percent Responses Means										
Strongly disagree	(1)	1	2.13%	I		4.36				
Disagree	(2)	0	0.00%	ı						
Neutral	(3)	6	12.77%							
Agree	(4)	14	29.79%							
Strongly agree	(5)	26	55.32%							
	•			0 25 50	100	Question				
Response Rate			Mear	1	STD		Median			
	47/67 (70.15%)			4.36			0.87	5.00		